# **SlabMasta 32 MPa** Generic EPD - Gold Coast Region QUEENSLAND - GOLD COAST

#### **Environmental Product Declaration**

In Accordance with Environdec c-PCR-003 Concrete, concrete elements (EN 16757:2023), ISO 14025 and EN15804:A2

**Programme Operator: EPD International AB** 

**Regional Programme: EPD Australasia** 

An EPD should provide current information and may be updated or depublished if conditions change. To find the latest version of the EPD and to confirm its validity, see www.environdec.com.

EPD Registration Number: EPD-IES-0015066:001

Date of Publication: 2024-11-19

Valid Until: 2029-11-19

Date of Version: v.1 2024-11-19



## **Heidelberg Materials**



## Contents

- **1. Heidelberg Materials story**
- 2. Life cycle and process
- **3. Product environmental performance**
- 4. References



## **Heidelberg Materials**

Heidelberg Materials Australia

Material

## Who is Heidelberg Materials?

Heidelberg Materials is one of the world's largest building materials companies focused on producing materials to build our future.



50 countries

51,000 employees



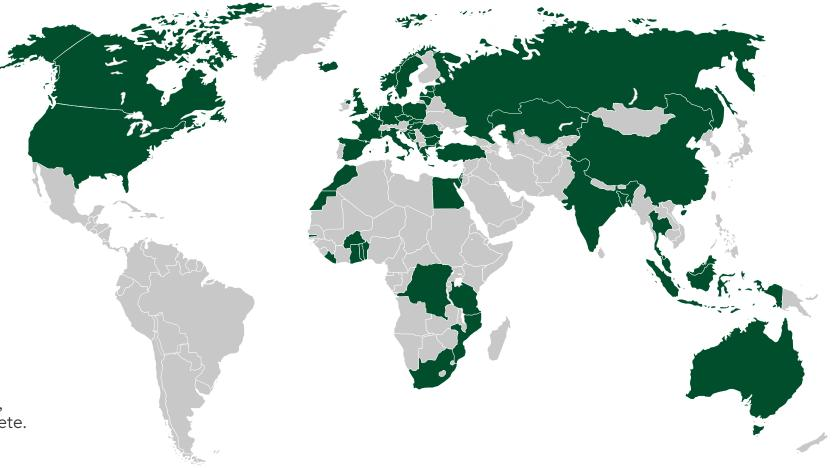
3,000 locations



Leading market positions in cement, aggregates and ready-mixed concrete.



Revenue in 2023 – 21.2 Billion Euro



## **Global expertise, Local experience**

With more than 4,000 employees across 300 sites, we have an extensive production and logistics network across Australia.

We think global and act local - we benefit from global research and development enhanced by national collaboration to offer a comprehensive range of high-quality concrete, aggregates, road base, sand and asphalt products. We also produce a wide range of sustainable and recycled construction materials for civil construction and infrastructure projects.

We are driven by excellence and high performance and together we will shape Australia's construction materials industry building a legacy for generations to come.

## **Our sustainability charter**



6

Heidelberg Materials Australia are leaders in the building and construction industry, however we never take it for granted. We help to build the infrastructure of communities by working with them and being a part of them. While we are known for our "we'll make it happen" attitude, we are conscious of our socio-economic and environmental impacts.

One of our strategic goals is to drive operational excellence and innovation, which means we are always looking for new ways of working to help preserve and protect our planet's natural resources.

Heidelberg Materials sustainability commitments 2030 serve as a guiding principle for our sustainability strategy.

The strategy is comprised of four strategic pillars and supports initiatives that focus on CO<sub>2</sub> Emissions, Sustainable Products, Biodiversity, Water and Corporate Social Responsibility.

To realise these sustainability goals, individual plans will be developed for our operations, addressing their unique sustainability challenges. We will also build sustainability targets into everyone's roles, recruit sustainability champions and invest in resources and projects that support our sustainability plans. Our plans and commitments align directly with each of our core values: Care, Collaboration and Ownership.

Committing to these goals as a team is an important part of being a truly sustainable business.

I look forward to working together to realise better outcomes for our people, our communities and our planet.

Phil Schacht Chief Executive Heidelberg Materials Australia

# Life Cycle and Process



## **Product EPD Process**

#### Declared Unit is 1m<sup>3</sup> of Concrete

• The process is used to produce an accurate estimation at all stages of the product life cycle from cradle to grave. Estimation at each stage is based on actual data which is a combination of both current and prior year average consumption per declared unit.

#### Life Cycle Assessment Tool

• For the purposes of creating this Environmental Product Declaration (EPD), the Global Cement & Concrete Association (GCCA) concrete EPD tool v. 5.0 (short: GCCA tool) has been employed.

#### EPDs are created under either of 2 streams:

- Generic Stream The class of product modelled is used for a particular geographical region using averaged data across operations.
- Project-specific stream Models the manufacture of specific products required for a particular project being delivered from specific plant(s) using weighted average data where relevant and possible. Reports created after the completion of a project offer the highest accuracy, including all mix variations for each delivery.

#### The main data categories include:

- The average bill of materials (BOM) for the concrete mix selected in the range of concrete plants specified including their average raw material travel distance, or the calculated BOM based on actual delivered materials incl. travel distances (average or specific) for the producing plants.
- The average fuel, water and energy consumption per declared unit between those plants;
- Plant production waste based on a nationally calculated figure;
- Recarbonation of concrete is determined through pre-defined values within GCCA tool for the type of construction project (-6.01 kg  $CO_2$  eq./ m<sup>3</sup> at Stage B, -2.03 kg  $CO_2$  eq./ m<sup>3</sup> at Stage C3, and -5.16 kg  $CO_2$  eq./ m<sup>3</sup> at Stage C4), where known; and,
- End of life recycling is based upon industry data.

- This EPD Process is certified using GCCA international modelling of energy use and environmental impact to obtain a suitable estimation for products manufactured.
- Pre-defined cement and clinker data provided by the GCCA tool are used only where no better (supplier/source specific) information is available.

#### Assumptions & Limitations

- This is a generic EPD.
- All modelling assumptions adopted from the GCCA Tool.
- The geographical scope involves QUEENSLAND GOLD COAST.
- Raw material (inbound) transport distances is the previous year's travel distance average weighted according to deliveries across operations.
- For generic EPDs travel for diesel truck from concrete production site to customer site was set to 20 km default. Longer or shorter travel distances will have minor effects on the overall CO<sub>2</sub> values. Concrete plants in the study include: Labrador, Stapylton, and Burleigh, Truck type of >32 tonne was assumed to be fully utilized travelling to construction site with empty returns.
- Travel distance for fuel from depots to operations was set to 78 km.
- Concrete mixes are assumed to use an equal amount of site fuel and energy and responsible for an equal amount of waste flows.
- Production is assumed to be equal across all plants included in the study for the calculation of the bill of materials.
- Water usage in operations is averaged over the entire state.
- Grid purchased electricity mixes is based on the specific state's energy mix from OpenNEM. For this project, energy mix was sourced from coal and peat (66%), gas (7%), solar (21%), wind (4%), hydro (2%), and biomass (<1%). The electricity emission (GWP-GHG) is 0.85 kg CO<sub>2</sub>e/kWh.
- Travel for materials sources internationally included from shipping origin.
- Reference Service Life (RSL) is set to 50 years as per default. It's based on the lowest exposure class A1 & A2 (AS 3600:2018 "Concrete Structures") in relatively benign environments.

## **Product EPD Process**

Bill of Materials	Low Level [%]	High Level [%]
Cement	4	18
Supplementary Cementitious Materials	0	12
Aggregates	61	87
Water	3	12
Admixtures	0	<1
Reinforcements	0	<1

The materials (by mass%) contained in Generic EPD - Gold Coast Region mixes are summarized in the table above.

#### Hazard information related to concrete placement

GHS classifications

- Skin Corrosion Category 1
- Serious Eye Damage –Category 1
- Skin Sensitisation Category 1
- Specific Target Organ Toxicity (Repeated Exposure) Category 2

#### Hazard Statement(s)

- H302 –Harmful if swallowed
- P280 -Wear protective gloves/clothing/eye protection.
- H314 -Causes severe skin burns and eye damage
- H317 May cause an allergic skin reaction
- H318 Causes serious eye damage
- H373 –May cause damage to lungs by inhalation (dust from dried product)
- 9 Heidelberg Materials

#### **By-Products, Recycled Materials & Allocations**

Co-products would be allocated via economic allocations and then normalized based on BOM. The following materials are the product of waste streams of other industrial processes:

#### <u>Fly ash</u>

• A by-product of coal-fired power stations, fly ash is considered to carry no environmental impact for the purposes of this EPD, hence an economic allocation of \$0 has been applied to fly ash. The only burdens are of transport to manufacturing sites.

#### Ground Granulated Blast Furnace Slag (GGBFS)

• Blast furnace slag is a by-product of steel production that is dried and ground for use in concrete production. To duly allocate the environmental impacts, economic allocation has been employed.

#### <u>Silica fume</u>

• As a by-product of silicon production, silica fume is considered to carry no environmental burden for the purposes of this EPD.

#### Recycled concrete aggregate

• A component of the boarder category of construction and demolition waste, environmental impacts are allocated on the basis of reprocessing the material following delivery to the recycling facility.

#### Manufactured Sand

• A by-product of processing coarse aggregate. This manufactured sand is a direct replacement for natural sand and prevents the need to extract natural resources.

#### Packaging

This concrete is not produced with any packaging, instead delivered directly to site immediately following production.

In Accordance with Environdec c-PCR-003 Concrete, concrete elements (EN 16757), ISO 14025 and EN15804:A2

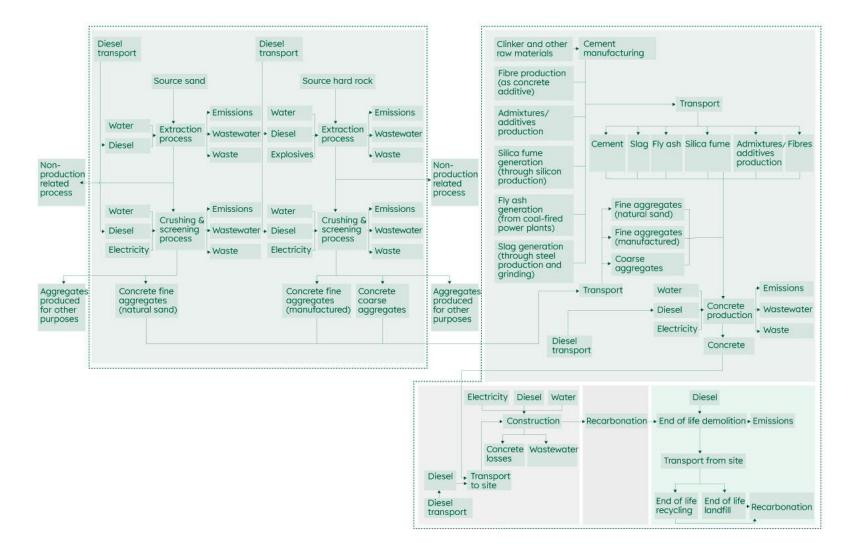


## **Product Lifecycle Stages**

	Pro	duct Sto	age	Constr Sto				U	lse Stag	e			E	End of Li	2	Benefits & loads for the next product system	
	Raw Material Supply	Transport	Manufacturing	Transport	Construction/installation process	Use	Maintenance incl. transport	Repair incl. transport	Replacement incl. transport	Refurbishment incl. transport	Operational Energy Use	Operational Water Use	De-construction & demolition	Transport	Re-use recycling	Final Disposal	Reuse, Recovery Recycling
Module	A1	A2	A3	A4	A5	B1	B2	B3	B4	B5	B6	B7	C1	C2	C3	C4	D
Modules declared	х	х	х	х	Х	х	х	х	х	х	х	х	х	х	х	Х	Х
Geography	GLO	GLO	AU	AU	AU	AU	AU	AU	AU	AU	AU	AU	AU	AU	AU	AU	AU
Specific data		>90%															
Variation products		<10%															
Variation sites		<10%															

- All stages of the product lifecycle have been considered for this EPD – cradle to grave. By its nature, there are some stages of the lifecycle that are not applicable to the concrete product.
- The scenario applied for the use stage assumes that under normal use, no maintenance repair or replacement of the product during its service life is required. As a result, the values are displayed as zero.
- Those stages that, due to practicality, cannot be assessed accurately draw on default values of the underlying GCCA tool.
- For Project-specific EPDs, allocation is determined by the supplying plants with estimates as to the likely volume to be delivered from each. Where existing and sufficient data exists, historical data will be used to make this determination.

## **Product Lifecycle Stages**



- The lifecycle model and system boundary is the same for both Generic and Project-specific concrete EPDs, as detailed in the graphic.
- All stages of the lifecycle, from quarry to recycling are covered by the EPD.

#### **Cut-off rules**

The cut-off threshold for the LCA study was flows contributing less than 1% for any individual input included in the LCA. No flows were deliberately excluded due to this threshold, however particularly minor impacts (e. g. packaging of chemical admixtures) were not considered. Cut off will occur only when data, or reliable estimates, are not practical to source. The contribution of capital goods (production equipment and infrastructure) and personnel are non-attributable and excluded for the system boundary.

## **Product Data Sources**

LCA Stage	Item	Source	Timing	Data		Data Quality	
				Source	Geographical	Technical	Time
Product Description	Product description and density	ERP report Bill of Materials and material specific data	Upon EPD creation	Primary	Very good	Very good	Very good
A1-3 Materials	Raw Materials	ERP report BOM and Mix design compilation used in conjunction with material template Note. Upstream process for raw materials utilise data from ecoinvent 3.10. Specific cement EPD data by the cement manufacturer was used if available. Published cement EPDs were used to create concrete EPDs. In the rare case that specific cement data was not possible, region-specific default cement and clinker values (default values provided by the GCCA tool) would have been used. This would be reflected in "Specific data."	Upon EPD creation	Secondary	Very good	Good	Very good
A1-3 Materials	Inbound travel (raw materials)	ERP report 2. Inbound Travel drawing from actual deliveries from sources to operations. Where delivery data not available, travel calculated based on Google Maps. Train travel (only for operations around Melbourne) calculated by actual Google Maps distance.	Full prior year data, average per delivery Actual travel distances between source and operation.	Primary	Very good	Good	Very good
A1-3 Materials	Allocation Factor (for secondary co products):	Slag: AusLCI Fly Ash & Silica fume: no allocation as they are industrial by-products.	Upon EPD creation	Secondary	Very good	Good	Very good
1-3 Manufacturing	Plant Energy and Fuel Consumption	ERP Report 3. Concrete Energy Use, drawing on actual invoiced usage.	Full prior year data, average per cubic metre	Primary	Very good	Very good	Very good
A1-3 Manufacturing	Electricity Energy Sources	Sourced from OpenNEM <u>https://opennem.org.au;</u> Australian Energy Market Operator. Excludes imports.	Full year prior data, state- based, percentages	Secondary	Very good	Very good	Very good
A1-3 Waste Management	Waste and waste water	Waste water volume set to 9L per 1 m <sup>3</sup>	Static	Secondary	Very good	Good	Very good
A4-5 Construction	Outbound Travel	<ul> <li>For generic EPDs: ERP report 5. Outbound travel drawing from actual deliveries from operations to customer sites. Where data not available, travel calculated based on Google Maps.</li> <li>For project-specific EPDs: The project-specific travel distances from the main plant to the construction site was applied.</li> <li>For both scenarios, diesel truck is used to transport deliveries to customer site/s. A5 uses default GCCA Tool settings for: 2.8 kWh electricity, 1.7 L diesel in building machine, 669 kg water, and 0.7 m<sup>3</sup> wastewater. Note that internal concrete losses are at ~1% (based on internal reports)</li> </ul>	Generic EPD: Full prior year data, average per delivery. Project-specific EPD: Actual travel distances between plant and construction site.	Primary	Very good	Good	Very good
B. Use	Re-carbonation	Default GCCA Tool settings	NA	Proxy	Good	Good	Very good

## **Product Data Sources**

LCA Stage	Item	Source	Timing	Data		Data Quality	
				Source	Geographical	Technical	Time
C. End of Life Demolition	Demolition	Default GCCA Tool settings (2.674 L diesel in building machine, 0.0365 mg PM2.5, 0.184 mg PM10, 0.139 mg PM>10). PM refers to particulate matter.	NA	Proxy	Good	Good	Very good
C. End of Life Transport	Transport	Default GCCA Tool settings	NA	Proxy	Good	Good	Very good
C. End of Life Waste Processing	Recycling Rate at EOL	Masonry materials recycling rate obtained from annual National Waste Report published (e. g. for National Waste Report 2022, page 41, figure 29). Referenced recycling rate is used in industry as closest to concrete-specific value. <u>National Waste Reports</u>	Prior year National Waste Report if available. If not, then latest available	Proxy	Good	Good	Very good
C. End of Life Disposal	Disposal Rate at EOL	Disposal rate inverse of masonry materials recycling rate obtained from annual National Waste Report published <u>National Waste Reports</u>	Prior year National Waste Report if available. If not, then latest available	Proxy	Good	Good	Very good
D Benefits and Loads		Default GCCA Tool settings	NA	NA	NA	NA	NA
General	General	EcoInvent database used by the GCCA tool Note: This covers environmental information for all raw materials and energy sources. Cement, where data is available, employs specific raw material and energy data for the product manufacture and for each component draws on Eco Invent Data.	ΝΑ	Secondary	Very good	Good	Very good

25

Heidelberg Materials

11506 11506 11503 11507 11507 11508 11508 11508

Comment	All information about goal and scope necessary for results interpretation are present in the latest version of the "LCA Model" report, available in GCCA's Industry EPD Tool. Declared GWP-GHG results for modules A1-A3 are <10%. The estimated impact results are only relative statements, which do not indicate the endpoints of the impact categories, exceeding threshold values, safety margins and/or risks. Since Module C is included in the EPD, the use of Module A1-A3 results without considering the results of Module C is discouraged. EF3.0 based EN15804+A2 impact assessment methodology has been is used for the GWP indicators. The removals and emissions associated with biogenic carbon content of i) the product and ii) the packaging are not significant or even not relevant in the sector. The only limitation is the uptake of CO <sub>2</sub> in A1-A3 (e.g. biobased insulation materials in precast elements or biobased packaging materials) and reemission in A5 (packaging end-of-life) or C3-C4 (product end-of-life). This does not affect the GWP-tot indicator.
Core Environmental Impact Indicators	<b>GWP-GHG</b> (Global Warming Potential, GHG) • <b>GWP-tot</b> (Global Warming Potential total) • <b>GWP-fos</b> (Global Warming Potential fossil fuels) • <b>GWP-bio</b> (Global Warming Potential biogenic) • <b>GWP-luc</b> (Global Warming Potential land use and land use change) • <b>ODP</b> (Depletion potential of the stratospheric ozone layer) • <b>AP</b> (Acidification potential, Accumulated Exceedance) • <b>EP-fw</b> (Eutrophication potential, freshwater) • <b>EP-mar</b> (Eutrophication potential, fraction of nutrients reaching marine end compartment) • <b>EP-ter</b> (Eutrophication potential, Accumulated Exceedance) • <b>POCP</b> (Formation potential of tropospheric ozone) • <b>ADPE</b> <sup>1</sup> (Abiotic depletion potential for non- fossil resources) • <b>ADPF</b> <sup>1</sup> (Abiotic depletion for fossil resources potential) • <b>WDP</b> <sup>1</sup> (Water (user) deprivation potential, deprivation-weighted water consumption)

<sup>1</sup> The results of this environmental impact indicator shall be used with care as the uncertainties of the results are high and as there is limited experience with the indicator.

Additional Environmental Impact Indicators	<b>PM</b> (Potential incidence of disease due to PM emissions) • <b>IRP</b> <sup>2</sup> (Potential Human exposure efficiency relative to U235) • <b>ETP</b> <sup>1</sup> (Potential Comparative Toxic Unit for humans - cancer) • <b>HTPNC</b> <sup>1</sup> (Potential Comparative Toxic Unit for humans - cancer) • <b>HTPNC</b> <sup>1</sup> (Potential Comparative Toxic Unit for humans - non-cancer) • <b>SQP</b> <sup>1</sup> (Potential soil quality index)
Parameters Describing Resource Use	<b>PERE</b> (Use of renewable primary energy excluding renewable primary energy resources used as raw materials) • <b>PERM</b> (Use of renewable primary energy resources) • <b>PENRE</b> (Use of non renewable primary energy excluding non-renewable primary energy resources used as raw materials) • <b>PENRT</b> (Total use of non-renewable primary energy resources) • <b>PENRM</b> (Use of non-renewable primary energy resources used as raw materials) • <b>PENRT</b> (Total use of non-renewable primary energy resources) • <b>PENRM</b> (Use of non-renewable primary energy resources used as raw materials) • <b>PENRT</b> (Total use of non-renewable primary energy resources) • <b>SM</b> (Use of secondary materials) • <b>RSF</b> (Use of renewable secondary fuels) • <b>NRSF</b> (Use of non-renewable secondary fuels) • <b>NFW</b> (Net use of fresh water)
Waste Categories	HWD (Hazardous waste disposed) • NHWD (Non-hazardous waste disposed) • RWD (Radioactive waste disposed)
Output Flows	<b>CRU</b> (Components for re-use) • <b>MFR</b> (Materials for recycling) • <b>MER</b> (Materials for energy recovery) • <b>EE</b> (Exported energy)
Extra Indicators	<b>CC<sup>1</sup></b> (Emissions from calcination and removals from carbonation) • <b>CWRS</b> (Emissions from combustion of waste from renewable sources used in production processes) • <b>CWNRS</b> (Emissions from combustion of waste from non-renewable sources used in production processes) • <b>GWP-</b> <b>prod</b> (Removals and emissions associated with biogenic carbon content of the bio-based product) • <b>GWP-pack</b> (Removals and emissions associated with biogenic carbon content of the bio-based product) • <b>GWP-pack</b> (Removals and emissions associated with biogenic carbon content of the bio-based product) • <b>GWP-pack</b> (Removals and emissions associated with biogenic carbon content of the bio-based product) • <b>GWP-pack</b> (Removals and emissions associated with biogenic carbon content of the bio-based product) • <b>GWP-pack</b> (Removals and emissions associated with biogenic carbon content of the bio-based packaging)

<sup>1</sup> The results of this environmental impact indicator shall be used with care as the uncertainties of the results are high and as there is limited experience with the indicator.

<sup>2</sup> This impact category deals mainly with the eventual impact of low dose ionizing radiation on human health of the nuclear fuel cycle. It does not consider effects due to possible nuclear accidents, occupational exposure nor due to radioactive waste disposal in underground facilities. Potential ionizing radiation from the soil, from radon and from some construction materials is also not measured by this indicator.

Product identification	SlabMasta 32 MPa
EPD Registration Number	EPD-IES-0015066:001
Production site(s)	Gold Coast
Compressive strength	32
Density	2311 kg/m³
Reference service life	50 Years
Recycling Rate At EoL	78%
Declared unit	1 m <sup>3</sup>
Scope	A1-A3 + A4-A5 + B1-B7 + C1-C4 + D, cradle-to-grave
Methodology	GCCA's Industry EPD Tool for Cement and Concrete (V5.0), International version
Reference Year	2023

EPD Registration Number

EPD-IES-0015066:001

#### Core environmental impact indicators

		A1-A3	A4	A5	B1	B2	B3	B4	B5	B6	B7	C1	C2	C3	C4	D
GWP-GHG	kg CO₂ eq.	2.14E+02	4.95E+00	1.13E+01	-6.01E+00	0.00E+00	0.00E+00	0.00E+00	0.00E+00	0.00E+00	0.00E+00	9.64E+00	1.00E+01	3.51E+00	3.18E+00	-1.30E+01
GWP-tot	kg CO₂ eq.	2.14E+02	4.95E+00	1.13E+01	-6.01E+00	0.00E+00	0.00E+00	0.00E+00	0.00E+00	0.00E+00	0.00E+00	9.64E+00	1.00E+01	3.51E+00	3.18E+00	-1.30E+01
GWP-fos	kg CO₂ eq.	2.14E+02	4.94E+00	1.13E+01	-6.01E+00	0.00E+00	0.00E+00	0.00E+00	0.00E+00	0.00E+00	0.00E+00	9.63E+00	1.00E+01	3.49E+00	3.18E+00	-1.30E+01
GWP-bio	kg CO₂ eq.	3.27E-02	8.92E-04	6.83E-03	0.00E+00	0.00E+00	0.00E+00	0.00E+00	0.00E+00	0.00E+00	0.00E+00	8.57E-04	2.15E-03	3.48E-03	8.60E-04	-1.60E-02
GWP-luc	kg CO₂ eq.	2.50E-02	2.01E-03	2.63E-03	0.00E+00	0.00E+00	0.00E+00	0.00E+00	0.00E+00	0.00E+00	0.00E+00	8.36E-04	4.82E-03	6.77E-03	1.64E-03	-1.03E-02
ODP	kg CFC 11 eq.	2.47E-06	7.71E-08	2.23E-07	0.00E+00	0.00E+00	0.00E+00	0.00E+00	0.00E+00	0.00E+00	0.00E+00	1.47E-07	1.45E-07	4.22E-08	9.20E-08	-1.06E-07
AP	mol H+ eq.	9.11E-01	2.06E-02	8.95E-02	0.00E+00	0.00E+00	0.00E+00	0.00E+00	0.00E+00	0.00E+00	0.00E+00	8.69E-02	5.22E-02	3.05E-02	2.25E-02	-8.21E-02
EP-fw	kg P eq.	3.78E-02	1.27E-04	8.23E-04	0.00E+00	0.00E+00	0.00E+00	0.00E+00	0.00E+00	0.00E+00	0.00E+00	9.17E-05	3.37E-04	7.48E-04	8.62E-05	-1.17E-03
EP-mar	kg N eq.	4.44E-02	7.50E-03	3.02E-02	0.00E+00	0.00E+00	0.00E+00	0.00E+00	0.00E+00	0.00E+00	0.00E+00	4.03E-02	1.95E-02	7.06E-03	8.59E-03	-1.95E-02
EP-ter	mol N eq.	2.02E+00	8.17E-02	3.38E-01	0.00E+00	0.00E+00	0.00E+00	0.00E+00	0.00E+00	0.00E+00	0.00E+00	4.41E-01	2.13E-01	7.33E-02	9.38E-02	-2.47E-01
РОСР	kg NMVOC eq.	5.29E-01	2.99E-02	1.01E-01	0.00E+00	0.00E+00	0.00E+00	0.00E+00	0.00E+00	0.00E+00	0.00E+00	1.32E-01	7.12E-02	2.19E-02	3.36E-02	-6.68E-02
ADPE	kg Sb eq.	1.58E-04	1.39E-05	1.94E-05	0.00E+00	0.00E+00	0.00E+00	0.00E+00	0.00E+00	0.00E+00	0.00E+00	3.53E-06	2.75E-05	2.90E-05	5.07E-06	-6.90E-05
ADPF	MJ, net calorific value	1.25E+03	7.22E+01	1.30E+02	0.00E+00	0.00E+00	0.00E+00	0.00E+00	0.00E+00	0.00E+00	0.00E+00	1.26E+02	1.41E+02	7.13E+01	7.80E+01	-1.56E+02
WDP	m <sup>3</sup> world eq. deprived	3.08E+01	3.46E-01	1.01E+00	0.00E+00	0.00E+00	0.00E+00	0.00E+00	0.00E+00	0.00E+00	0.00E+00	3.09E-01	8.25E-01	1.14E+00	2.18E-01	-2.62E+01

#### Parameters describing resource use

		A1-A3	A4	A5	B1	B2	B3	B4	B5	B6	B7	C1	C2	C3	C4	D
PERE	MJ, net calorific value	2.01E+01	1.91E+00	5.24E+00	0.00E+00	7.59E-01	4.83E+00	8.18E+00	2.02E+00	-1.29E+01						
PERM	MJ, net calorific value	0.00E+00														
PERT	MJ, net calorific value	2.01E+01	1.91E+00	5.24E+00	0.00E+00	7.59E-01	4.83E+00	8.18E+00	2.02E+00	-1.29E+01						
PENRE	MJ, net calorific value	3.12E+02	7.22E+01	1.21E+02	0.00E+00	1.26E+02	1.41E+02	7.13E+01	7.80E+01	-1.56E+02						
PENRM	MJ, net calorific value	0.00E+00														
PENRT	MJ, net calorific value	3.12E+02	7.22E+01	1.21E+02	0.00E+00	1.26E+02	1.41E+02	7.13E+01	7.80E+01	-1.56E+02						
SM	kg	8.94E+01	0.00E+00	8.94E-01	0.00E+00											
RSF	MJ, net calorific value	4.35E+00	0.00E+00	4.35E-02	0.00E+00											
NRSF	MJ, net calorific value	7.24E+01	0.00E+00	7.24E-01	0.00E+00											
NFW	m³	1.75E+00	1.46E-02	1.14E-01	0.00E+00	1.99E-02	3.53E-02	4.26E-02	8.75E-02	-6.40E-01						

EPD Registration Number

EPD-IES-0015066:001

#### Additional environmental impact indicators

		A1-A3	A4	A5	B1	B2	B3	B4	B5	B6	B7	C1	C2	C3	C4	D
PM	Disease incidence	7.08E-06	5.06E-07	1.72E-06	0.00E+00	2.47E-06	1.10E-06	3.54E-07	5.13E-07	-1.33E-06						
IRP	kBq U235 eq.	8.25E+02	6.37E-02	8.43E+00	0.00E+00	5.65E-02	1.82E-01	6.80E-01	4.97E-02	-1.12E+00						
ETP	CTUe	8.14E+02	1.74E+01	1.74E+02	0.00E+00	1.79E+01	4.08E+01	1.76E+01	1.07E+01	-8.33E+01						
HTPC	CTUh	5.60E-07	2.47E-08	4.51E-08	0.00E+00	3.77E-08	6.44E-08	1.37E-08	1.44E-08	-1.53E-07						
HTPNC	CTUh	1.09E-05	4.77E-08	1.65E-07	0.00E+00	1.72E-08	9.08E-08	4.97E-08	1.40E-08	-1.05E-07						
SQP	dimensionless	9.60E+02	7.27E+01	3.19E+01	0.00E+00	8.86E+00	1.32E+02	3.89E+01	1.53E+02	-1.66E+02						

#### Other environmental information describing waste categories

		A1-A3	A4	A5	B1	B2	B3	B4	B5	B6	B7	C1	C2	C3	C4	D
HWD	kg	0.00E+00														
NHWD	kg	9.24E-02	0.00E+00	5.07E+00	0.00E+00	5.07E+02	0.00E+00									
RWD	kg	2.74E-04	1.56E-05	4.72E-05	0.00E+00	1.38E-05	4.48E-05	1.66E-04	1.21E-05	-2.73E-04						

#### Environmental information describing output flows

		A1-A3	A4	A5	B1	B2	B3	B4	B5	B6	B7	C1	C2	С3	C4	D
CRU	kg	0.00E+00														
MFR	kg	0.00E+00	0.00E+00	1.80E+01	0.00E+00	1.80E+03	0.00E+00	0.00E+00								
MER	kg	0.00E+00														
EE	kg	0.00E+00														

#### Extra indicators

		A1-A3	A4	A5	B1	B2	B3	B4	B5	B6	B7	C1	C2	C3	C4	D
сс	kg CO₂ eq.	1.05E+02	0.00E+00	9.16E-01	-6.01E+00	0.00E+00	-2.03E+00	0.00E+00	0.00E+00							
CWRS	kg CO₂ eq.	5.44E-03	0.00E+00	5.44E-05	0.00E+00	0.00E+00	0.00E+00	0.00E+00	0.00E+00	0.00E+00	0.00E+00	0.00E+00	0.00E+00	0.00E+00	0.00E+00	0.00E+00
CWNRS	kg CO₂ eq.	6.13E+00	0.00E+00	6.13E-02	0.00E+00	0.00E+00	0.00E+00	0.00E+00	0.00E+00	0.00E+00	0.00E+00	0.00E+00	0.00E+00	0.00E+00	0.00E+00	0.00E+00
GWP-prod	kg CO <sub>2</sub>	0.00E+00	0.00E+00	0.00E+00	0.00E+00	0.00E+00	0.00E+00	0.00E+00	0.00E+00	0.00E+00	0.00E+00	0.00E+00	0.00E+00	0.00E+00	0.00E+00	0.00E+00
GWP-pack	kg CO <sub>2</sub>	0.00E+00	0.00E+00	0.00E+00	0.00E+00	0.00E+00	0.00E+00	0.00E+00	0.00E+00	0.00E+00	0.00E+00	0.00E+00	0.00E+00	0.00E+00	0.00E+00	0.00E+00

The EPD values presented are indicative of local material performance at the time of publishing and are subject to change based on material availability and seasonal factors.

Product Identification	EPD Registration Number	Compressive strength [MPa]	A1-A3 GWP-tot¹ [kg CO₂ eq./m³]	Full Lifecycle GWP-tot¹ [kg CO₂ eq./m³]	Application
25 MPa with 4.6 kg/m3 Blended Polyfibre	EPD-IES-0015019:001	25	211	247	Footpath
32 MPa with 4.6 kg/m3 Blended Polyfibre	EPD-IES-0015022:001	32	241	276	Footpath
Burnish 40 MPa	EPD-IES-0015012:001	40	296	171	Burnish
Coremasta 20 MPa	EPD-IES-0015013:001	20	145	184	Blockfill
Coremasta 25 MPa	EPD-IES-0015014:001	25	159	205	Blockfill
Coremasta 32 MPa	EPD-IES-0015015:001	32	180	240	Blockfill
Coremasta 40 MPa	EPD-IES-0015016:001	40	213	321	Blockfill
High Workability 40 MPa	EPD-IES-0015044:001	40	260	286	Column & Wall
High Workability 50 MPa	EPD-IES-0015045:001	50	281	307	Column & Wall
High Workability 65 MPa	EPD-IES-0015046:001	65	330	354	Column & Wall
High Workability 70 MPa	EPD-IES-0015047:001	70	347	371	Column & Wall
High Workability 80 MPa	EPD-IES-0015048:001	80	391	415	Column & Wall
High Workability 90 MPa	EPD-IES-0015049:001	90	413	436	Column & Wall
High Workability 100 MPa	EPD-IES-0015043:001	100	408	431	Column & Wall
Imagecrete Colour 25 MPa	EPD-IES-0015033:001	25	177	202	Decorative
Imagecrete Colour 32 MPa	EPD-IES-0015034:001	32	208	232	Decorative
Imagecrete Colour 40 MPa	EPD-IES-0015035:001	40	251	277	Decorative
Slabmasta 20 MPa	EPD-IES-0015064:001	20	168	193	Slab
Slabmasta 25 MPa	EPD-IES-0015065:001	25	185	209	Slab
Slabmasta 32 MPa	EPD-IES-0015066:001	32	214	238	Slab

The EPD values presented are indicative of local material performance at the time of publishing and are subject to change based on material availability and seasonal factors.

Product Identification	EPD Registration Number	Compressive strength [MPa]	A1-A3 GWP-tot¹ [kg CO₂ eq./m³]	Full Lifecycle GWP-tot <sup>1</sup> [kg CO <sub>2</sub> eq./m³]	Application
Slabmasta 40 MPa	EPD-IES-0015067:001	40	258	284	Slab
Slabmasta 50 MPa	EPD-IES-0015068:001	50	320	344	Slab
Imagecrete Exposed 25 MPa	EPD-IES-0015036:001	25	196	220	Decorative
Imagecrete Exposed 32 MPa	EPD-IES-0015037:001	32	214	238	Decorative
Imagecrete Polished 32 MPa	EPD-IES-0015038:001	32	220	244	Decorative
Imagecrete Polished 40 MPa	EPD-IES-0015039:001	40	261	286	Decorative
Spraymasta 25 MPa	EPD-IES-0015069:001	25	254	277	Shotcrete
Spraymasta 32 MPa	EPD-IES-0015070:001	32	254	282	Shotcrete
Spraymasta 40 MPa	EPD-IES-0015071:001	40	303	327	Shotcrete
Enrich-40 Normal-Class 20 MPa	EPD-IES-0015017:001	20	160	185	General
Enrich-40 Normal-Class 25 MPa	EPD-IES-0015021:001	25	183	207	General
Enrich-40 Normal-Class 32 MPa	EPD-IES-0015023:001	32	211	235	General
Enrich-40 Normal-Class 40 MPa	EPD-IES-0015030:001	40	257	283	General
Enrich-40 Normal-Class 50 MPa	EPD-IES-0015031:001	50	329	353	General
Enrich-50 Normal-Class 20 MPa	EPD-IES-0015018:001	20	128	155	General
Enrich-50 Normal-Class 25 MPa	EPD-IES-0015020:001	25	141	167	General
Enrich-50 Normal-Class 32 MPa	EPD-IES-0015024:001	32	166	192	General
Enrich-50 Normal-Class 40 MPa	EPD-IES-0015029:001	40	200	227	General
Enrich-50 Normal-Class 50 MPa	EPD-IES-0015032:001	50	234	260	General
Kerb Machine-placed Minimum 280 kg/m3 Cementitious	EPD-IES-0015040:001	No strength grade	157	172	Kerb

The EPD values presented are indicative of local material performance at the time of publishing and are subject to change based on material availability and seasonal factors.

Product Identification	EPD Registration Number	Compressive strength [MPa]	A1-A3 GWP-tot <sup>1</sup> [kg CO <sub>2</sub> eq./m <sup>3</sup> ]	Full Lifecycle GWP-tot <sup>1</sup> [kg CO <sub>2</sub> eq./m <sup>3</sup> ]	Application
Kerb Machine-placed Minimum 320 kg/m3 Cementitious	EPD-IES-0015041:001	No strength grade	176	188	Kerb
Lean Mix 10:1 (Mass)	EPD-IES-0015042:001	No strength grade	122	141	Lean Mix
Piling 32 MPa Enrich-50	EPD-IES-0015050:001	32	176	202	Piling
Piling 40 MPa Enrich-50	EPD-IES-0015051:001	40	210	236	Piling
Piling 50 MPa Enrich-50	EPD-IES-0015052:001	50	258	283	Piling
Post-tensioned 40 MPa (22 MPa @ 3 days)	EPD-IES-0015025:001	40	268	294	Post-Tensioned Slab
Post-tensioned 40 MPa (22 MPa @ 4 days)	EPD-IES-0015026:001	40	258	283	Post-Tensioned Slab
Post-tensioned 40 MPa (25 MPa @ 3 days)	EPD-IES-0015028:001	40	298	322	Post-Tensioned Slab
Post-tensioned 40 MPa (25 MPa @ 4 days)	EPD-IES-0015027:001	40	275	300	Post-Tensioned Slab
Stabilised Sand 12:1 (Volume)	EPD-IES-0015072:001	No strength grade	120	136	Stabilised Sand
TMR MRTS14 Barrier Wall - 32 MPa with 0.9 kg/m3 Polyfibre	EPD-IES-0015055:001	32	244	269	TMR Barrier Kerb
TMR MRTS70 Cast-in-place piles - 32 MPa (Exp B1)	EPD-IES-0015056:001	32	204	228	TMR Piling
TMR MRTS70 Cast-in-place piles - 40 MPa (Exp B2)	EPD-IES-0015059:001	40	224	251	TMR Piling
TMR MRTS70 Cast-in-place piles - 50 MPa (Exp B2)	EPD-IES-0015060:001	50	254	280	TMR Piling
TMR MRTS70 Cast-in-place piles - 55 MPa (Exp B2)	EPD-IES-0015063:001	55	287	313	TMR Piling
TMR MRTS70 Insitu - 32 MPa (Exp B1)	EPD-IES-0015054:001	32	199	224	TMR Structural
TMR MRTS70 Insitu - 40 MPa (Exp B2)	EPD-IES-0015058:001	40	222	248	TMR Structural
TMR MRTS70 Insitu - 50 MPa (Exp B2)	EPD-IES-0015061:001	50	249	275	TMR Structural
TMR MRTS70 Insitu - 55 MPa (Exp B2)	EPD-IES-0015062:001	55	280	306	TMR Structural
TMR MRTS70 No Fines Concrete	EPD-IES-0015073:001	No strength grade	141	153	TMR No-Fines

The EPD values presented are indicative of local material performance at the time of publishing and are subject to change based on material availability and seasonal factors.

Product Identification	EPD Registration Number	Compressive strength [MPa]	A1-A3 GWP-tot <sup>1</sup> [kg CO <sub>2</sub> eq./m <sup>3</sup> ]	Full Lifecycle GWP-tot <sup>1</sup> [kg CO <sub>2</sub> eq./m³]	Application
TMR MRTS70 Shotcrete - 32 MPa (Exp B1)	EPD-IES-0015053:001	32	287	308	TMR Shotcrete
TMR MRTS70 Shotcrete - 40 MPa (Exp B2)	EPD-IES-0015057:001	40	326	350	TMR Shotcrete

Heidelberg Material<del>s</del>

Heiden



# References

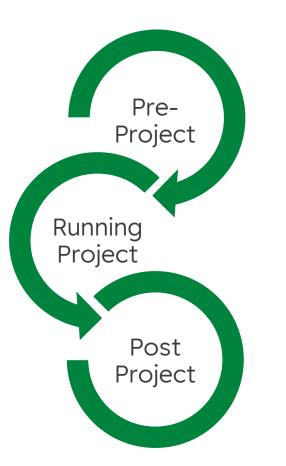
EPD Owner	Heidelberg Materials Australia Pty Ltd L14, 35 Clarence St, Sydney NSW 2000 Phone: 1300 136 464 Online: www.heidelbergmaterials.com.au	Heidelberg Materials				
Programme Operator	EPD International AB Box 210 60 SE-100 31 Stockholm Sweden Online: www.environdec.com Email: info@environdec.com	THE INTERNATIONAL EPD® SYSTEM				
Regional Programme	EPD Australasia Limited, 315a Hardy St, Nelson 7010 New Zealand Online: epd-australasia.com Email: info@epd-Australasia.com					
Process EPD Certified By	Megan Blizzard Epsten Group, Inc. 101 Marietta St. NW, Suite 2600, Atlanta, Georgia 30303, USA <u>www.epstengroup.com</u> Accredited by: A2LA, Certificate #3142.03	Megan Blizzard pstengroup Environmental Product becharation				
Product Category Rules	CEN standard EN 15804:A2 (PCR 2019:14 Construction Products, Version 1.3.4) served as the core PCR. Environdec c-PCR-003 Concrete, concrete elements (EN 16757:2023) served as sub-PCR.					
EN 15804 PCR Review	The Technical Committee of the International EPD®System. Chair: Claudia A. Peña. The review panel may be contacted via <u>info@environdec.com</u> .					
EPD Registration Number	EPD-IES-00	015066:001				
Independent Verification of the Declaration and Data, According to ISO 14025:	<ul> <li>EPD process certification</li> <li>EPD verification</li> </ul>					
Valid From	2024-11-19					
Valid To	2029-11-19					
Version	v.1 2024-11-19					
Description of Version Differences (if NOT VERSION 1.0)	N/A					
Geographical Scope	QUEENSLAND - GOLD COAST					
Important Notes	EPDs within the same product category but from different programmes may not be comparable. EPDs of construction products may not be comparable if they do not comply with EN 15804.					
	The EPD Owner maintains full ownership, liability and responsibility for the EPD.					
Product Group Classification	UN CPC 88 - Concrete, cement and plaster article manufacturing services					
ANZSIC Classification	2033 Ready Mix Concrete Manufacturing					

#### Heidelberg Materials EPD

### References

- 1) Australian Life Cycle Assessment Society. (2015). Australian Life Cycle Inventory Database Initiative. Retrieved from http://www.auslci.com.au
- 2) National Waste Report. (2022). https://www.dcceew.gov.au/environment/protection/waste/publications/national-waste-reports. Canberra: Department of Climate Change, Energy, the Environment and Water.
- 3) Ecoinvent. (2023, Nov 23). ecoinvent 3.10 (database). Retrieved from https://ecoinvent.org/ecoinvent-v3-10/
- 4) EPD International. (2024). General Programme Instructions for the International EPD® System v5.0. Retrieved from envirodec.com
- 5) EPD Australasia Regional Annex (2024) Version 4.2 Retrieved from epd-australasia.com
- 6) European Committee for Standardisation (CEN). (2022). EN 16757:2022: Sustainability of construction works Environmental product declarations Product Category Rules for concrete and concrete elements.
- 7) European Committee for Standardisation (CEN). (2017, February). EN 16908:2017: Cement and building lime Environmental Product Declarations Product Category Rules complementary to EN 15804. Brussels.
- 8) European Committee for Standardisation (CEN). (2019). EN 15804:2012+A2:2019: Sustainability of construction works Environmental product declarations Core rules for the product category of construction products. Brussels.
- 9) Google. (n.d.). Google Maps. Retrieved from https://www.google.com.au/maps/
- 10) International Organization for Standardization. (2015). ISO14020 Environmental Labels and Declarations General Principles.
- 11) International Organization for Standardization. (2017). ISO14025 Environmental Labels and Declarations Type III Environmental Declarations Principles and Procedures.
- 12) International Organization for Standardization. (2020). ISO 14044 Environmental Management Life Cycle Assessment Requirements and Guidelines.
- 13) McConnell, D., Holmes a Court, S., Tan, S., & Cubrilovic, N. (2022). OpenNEM. Retrieved 2023, from https://opennem.org.au/
- 14) Quantis. (2024). GCCA's Industry EPD Tool for Cement and Concrete. Retrieved from https://concrete-epd-tool.org/
- 15) Green Star Mat-4 Concrete Credit User Guide (2012). Retrieved from Mat-4 (gbca.org.au)

## CO<sub>2</sub> service offer



 $CO_2$  is set to become a crucial budgeting currency in the construction sector. As such, it must be managed accordingly. Most provided embodied carbon emission data out there is based on estimates and typically handed over to the customer before a project starts.

At Heidelberg Materials Australia, we believe there's a better way to communicate carbon values, which also eliminates the current gap of carbon monitoring options during the construction phase in the market:

- **1) Pre-project:** Predicting We can provide you indicative CO<sub>2</sub> values for your specific project with our 3<sup>rd</sup> party verified CO<sub>2</sub> calculator (targeted & fast & reliable).
- 2) **Running project:** Monitoring You get regular updates of your deliveries and how you track towards your carbon targets (no more surprises).
- **3) Post-project:** Verification You'll receive a final report and a project-specific EPD based on actual deliveries (highest accuracy).